

SAMHSA-HRSA CENTER for INTEGRATED HEALTH SOLUTIONS

Identifying and Addressing Health Disparities in your PBHCI Program

March 18, 2016



integration.samhsa.gov

### How to ask a question during the webinar



If you dialed in to this webinar on your phone please use the "raise your hand" button and we will open up your lines for you to ask your question to the group. (**left**)

If you are listening to this webinar from your computer speakers, please type your questions into the question box and we will address your questions. (**right**)





Rachele Espiritu, Ph.D. respiritu@changematrix.org



Suganya Sockalingam, Ph.D. ssockalingam@changematrix.org

integration.samhsa.gov

Founding Partners, Change Matrix, LLC www.changematrix.org



- Define and illustrate the social determinants of health
- Describe how social and economic inequities impact health status
- Identify how health disparities are manifested in racial, ethnic, and culturally diverse populations
- Create a shared definition and language for addressing health disparities systemically



# **Define** and illustrate the social determinants of health



integration.samhsa.gov

Gardener's Tale





Jones CP. Levels of Racism: A Theoretic Framework and a Gardener's Tale. Am J Public Health 2000;90(8):1212-1215.



### Gardener's Tale





integration.samhsa.gov

Jones CP. Levels of Racism: A Theoretic Framework and a Gardener's Tale. Am J Public Health 2000;90(8):1212-1215.





### Levels of Racism

- Institutional
- Personally-mediated
- Internalized



integration.samhsa.gov





















Adapted from Brennan Ramirez LK, Baker EA, Metzler M. (2008) Promoting Health Equity: A Resource to Help Communities Address Social Determinants of Health. CDC, Atlanta




integration.samhsa.gov



Adapted from Brennan Ramirez LK, Baker EA, Metzler M. (2008) Promoting Health Equity: A Resource to Help Communities Address Social Determinants of Health. CDC, Atlanta





Adapted from Brennan Ramirez LK, Baker EA, Metzler M. (2008) Promoting Health Equity: A Resource to Help Communities Address Social Determinants of Health. CDC, Atlanta



integration.samhsa.gov





#### I. Demographic Data

Did the grantee provide service population demographics according to the Census categories?

Did the grantee provide any additional qualitative information regarding subpopulation disparities such as theories, service gaps, barriers, etc?

Did the grantee provide information on access to care. Notors for the selected disparate population?

Did the grantee provide information on the quality of care issues for this disparate population?

#### II. Quality Improvement Plan

#### Data Collection and Analysis

Are the evaluation findings integrated into ongoing program planning, management, and modification?

Are National outcomes measures (NDNS) for mental health services addressed?

Are automax for all grantee services monitored across race and ethnicity to determine the grant's impact on behavioral health closerties?

#### III. Adherence to the CLAS Standards

Does the grantee address diverse cultural health beliefs and practices within service dalivery?

Does the grantee address accomodations for the preferred languages of all diverse clients?

Does the grantee address implementation of health liberary and other communication needs of all subpopulations?



**Behavioral Health** 

**Disparities Impact** 

**Statement** 

integration samhsa.gov

**Poll Question:** How much information were you able to provide on social determinants of health in your BHDIS?

- Not sure
- None
- A little bit
- Some
- A lot





**Describe** how social and economic inequities impact health status



integration.samhsa.gov

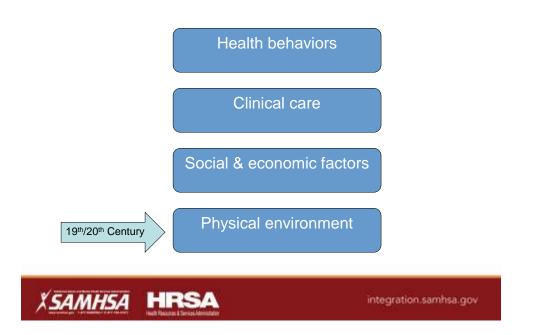
Health behaviors

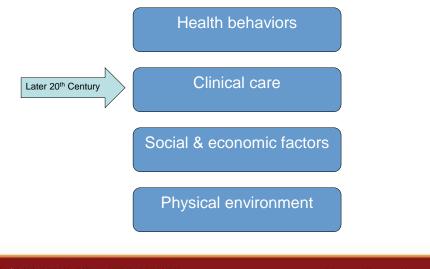
Clinical care

Social & economic factors

Physical environment





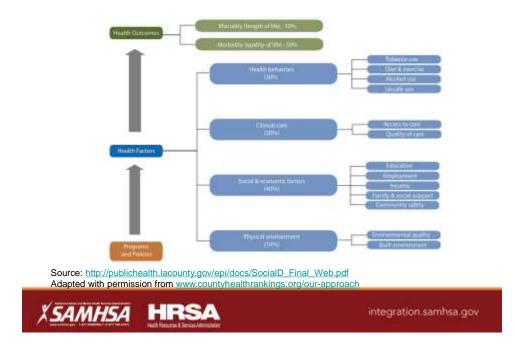












## **Identify** how health disparities are manifested in racial, ethnic, and culturally diverse populations



### **2013 National Healthcare Disparities Report**

Key findings are summarized below.

	Status	Change over time	Areas improving	Areas lagging
Quality	Fair • 70% of recommended care actually received • Large variation across States	Getting better	Improving more quickly • Hospital care • CMS publicly reported measures • Adolescent vaccines Performing well • New England and West North Central States	Improving more slowly • Ambulatory care • Diabetes care • Maternal and child health Performing more poorly • West South Central and East South Central States
Access	Fair • 26% with difficulties getting care*	Getting worse*	Improving <ul> <li>Availability of providers by telephone</li> </ul>	Not improving • Private health insurance coverage*
Disparities	Poor • Minorities and people in poverty with worse quality and access for large proportion of measures	No change	Disparities getting smaller • HIV disease • Patient perceptions of care Few gaps in disparities data on Blacks, Hispanics, and Asians	Diaparities getting bigger • Cancer screening • Maternal and child health Many gaps in diaparities data on Native Hawaiians and Other Pacific Islanders

\* Findings reflect access prior to implementation of most of the health insurance expansions included in the Affordable Care Act. After a decade of deterioration, access was better in 2011 than in 2010 (see Figure H.6).

Key: CMS = Centers for Medicare & Medicaid Services.

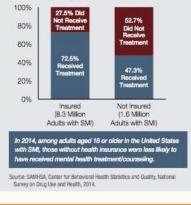
Note: For the vast majority of measures in the reports, trend data are available from 2000-2002 to 2010-2011.

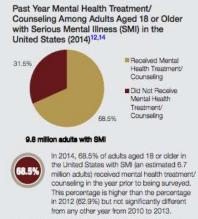


integration.samhsa.gov

### Behavioral Health Barometer United States, 2015

Past Year Mental Health Treatment/Counseling Among Adults Aged 18 or Older with Serious Mental Illness (SMI) in the United States, by Health Insurance Status (2014)<sup>12,14</sup>





Source: SAMHSA, Center for Behavioral Health Statistics and Quality, National Survey on Drug Use and Health, 2014. ANGEMATRIM

http://www.samhsa.gov/data/sites/default/files/2015\_National\_Barometer.pdf integration.samhsa.gov

#### Poll Question: Is your data able to identify disparities in your community on the basis of access?

- Yes
- No
- Not sure



integration.samhsa.gov



Poll Question: Is your data able to identify disparities in your community on the basis of treatment?

- Yes
- No
- Not sure





#### Poll Question: Is your data able to identify disparities in your community on the basis of outcomes?

- Yes
- No
- Not sure





integration.samhsa.gov

**Create** a shared definition and language for addressing health disparities systemically



Differences

Disparities

inequity



integration.samhsa.gov

# What's in a Name?

"Differences" or "variations"

Meyers, K (2007) Racial and Ethnic Health Disparities: Influences, Actors, and Policy Opportunities. Kaiser Permanente Institute for Health Policy: Oakland, CA.



### "Differences" or "variations"

conveys neither a positive or negative connotation

Meyers, K (2007) Racial and Ethnic Health Disparities: Influences, Actors, and Policy Opportunities. Kaiser Permanente Institute for Health Policy: Oakland, CA.



## What's in a Name?

"Differences" or "variations" conveys neither a positive or negative connotation "Disparities" and "inequalities"

Meyers, K (2007) Racial and Ethnic Health Disparities: Influences, Actors, and Policy Opportunities. Kaiser Permanente Institute for Health Policy: Oakland, CA.



integration.samhsa.gov

"Differences" or "variations"

Conveys neither a positive or negative connotation

"Disparities" and "inequalities"

hold negative connotations, that one group is losing or being harmed

Meyers, K (2007) Racial and Ethnic Health Disparities: Influences, Actors, and Policy Opportunities. Kaiser Permanente Institute for Health Policy: Oakland, CA.



integration.samhsa.gov

## What's in a Name?

"Differences" or "variations"

conveys neither a positive or negative connotation

"Disparities" and "inequalities"

bold negative connotations, that one group is losing or being harmed

Health "inequity"

Meyers, K (2007) Racial and Ethnic Health Disparities: Influences, Actors, and Policy Opportunities. Kaiser Permanente Institute for Health Policy: Oakland, CA.



"Differences" or "variations"

conveys neither a positive or negative connotation

"Disparities" and "inequalities"

bold negative connotations, that one group is losing or being harmed

Health "inequity"

sethical or moral judgement, civil rights issue

Meyers, K (2007) Racial and Ethnic Health Disparities: Influences, Actors, and Policy Opportunities. Kaiser Permanente Institute for Health Policy: Oakland, CA.



integration.samhsa.gov

## **Defining Disparities**

"racial or ethnic differences in the quality of healthcare that are not due to access-related factors or clinical needs, preferences, and appropriateness of intervention."

Institute of Medicine



## **Defining Disparities**

"racial or ethnic differences in the quality of healthcare that are not due to access-related factors or clinical needs, preferences, and appropriateness of intervention."

Institute of Medicine

"... differences that occur by gender, race or ethnicity, education or income, disability, geographic location, or sexual orientation."
Generation Health People 2020



integration.samhsa.gov

### **Defining Inequities**

"Health inequalities can be defined as differences in health status or in the distribution of health determinants between different population groups."

World Health Organization



# **Defining Inequities**

"Health inequalities can be defined as differences in health status or in the distribution of health determinants between different population groups."

World Health Organization

"Disparities in health [or health care] that are systemic and avoidable and, therefore, considered unfair or unjust."

Virginia Dept. of Health



integration.samhsa.gov

### My Terms: In my own words

Term/Concept	In my own words
Health	
Health disparities	
Health Inequities	



### **Health Disparities Series**

# Webinar #2: CLC Applied: Successful ingredients for successful implementation

Friday, April 8, 2016 3-4pm ET

integration.samhsa.gov

#### **Presenter Contact Information**

- Name: Rachele Espiritu
   Organization: Change Matrix, LLC
   Phone: 720–446–0726
   E-mail: respiritu@changematrix.org
- Name: Suganya Sockalingam Organization: Change Matrix, LLC Phone: 702–219–7379 E-mail: ssockalingam@changematrix.org



Additional Questions? Contact the SAMHSA-HRSA Center for Integrated Health Solutions integration@thenationalcouncil.org