

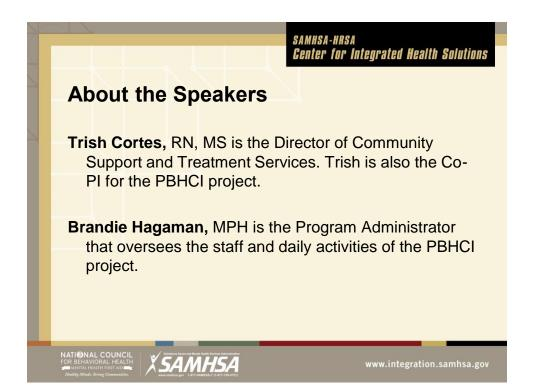
SAMHSA-HRSA Genter for Integrated Health Solutions

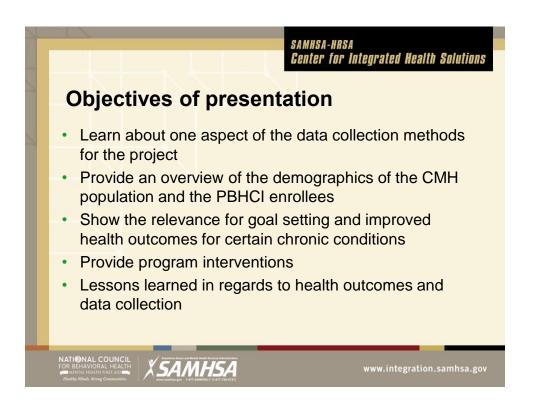
www.integration.samhsa.gov

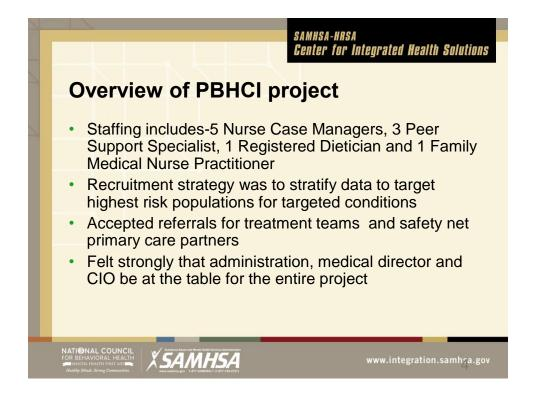
Using Data to Address Health Disparities

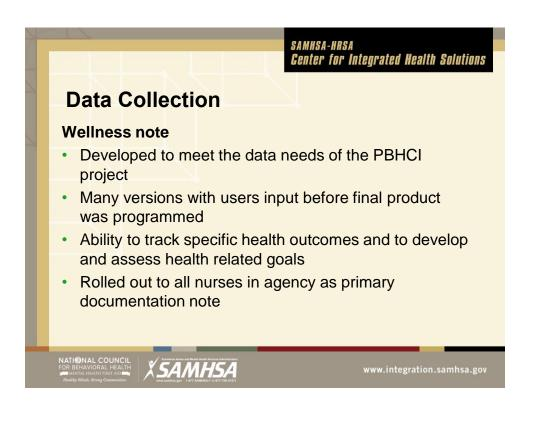
Washtenaw County Community Support and Treatment Services

x samhsa



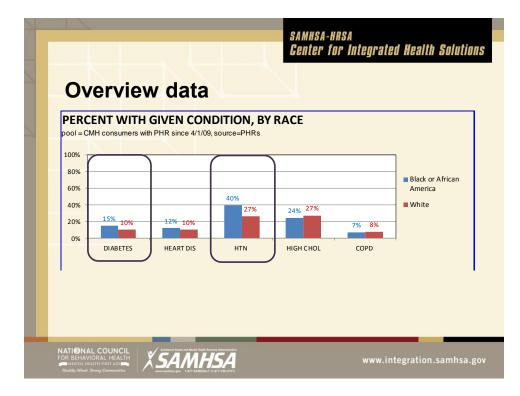




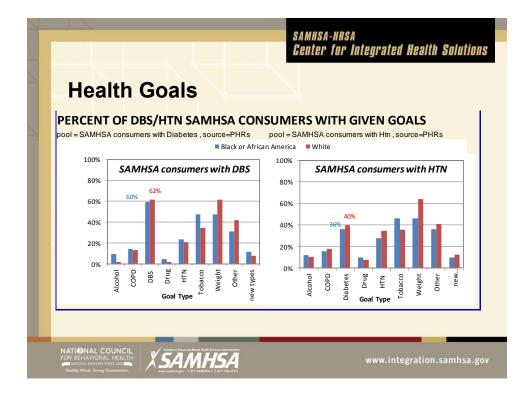


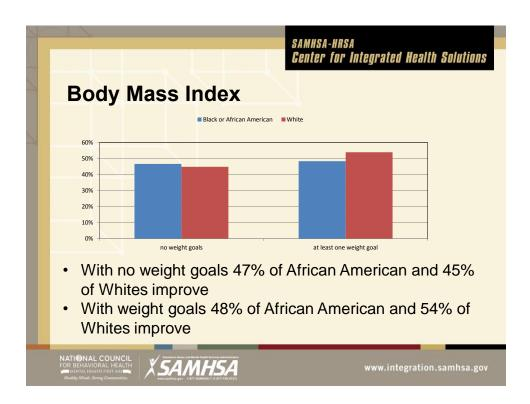
	190/ Care
03/15/2013 🔄 🗖 Alcohol 🔽 Elimination 🔽 Prim Diabetes 🗖 Hypertension 🖓 Skin	any Care
□ Drugs	Integrity acco
Goal	
CHARACTERS LEFT: 29940 This Goal is a recommendation	
0 Goals	
Basic Info Demographics Overall Heath Medications Review Goals Add Goals Behavioral Heath Outcomes Signat	ures

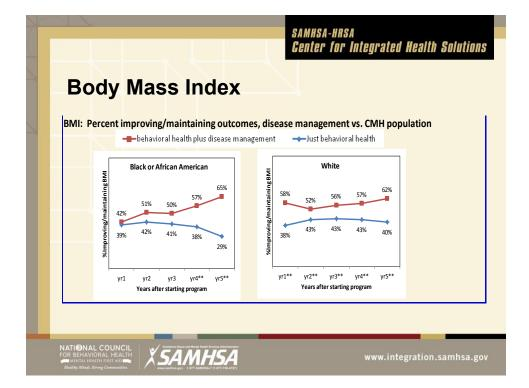
		samhsa-hrsa Genter for Integrated Health Solutions
Assessin	g Wellness not	e goals
Goal Status Status Active Active Met Not Void		
Intervention/Education Behavioral Med Education Medication Reconciliation Other	Notes	
NATIONAL COUNCIL FOR BEHAVIORAL HEALTH	×́ SAMHSA	www.integration.samhsa.gov

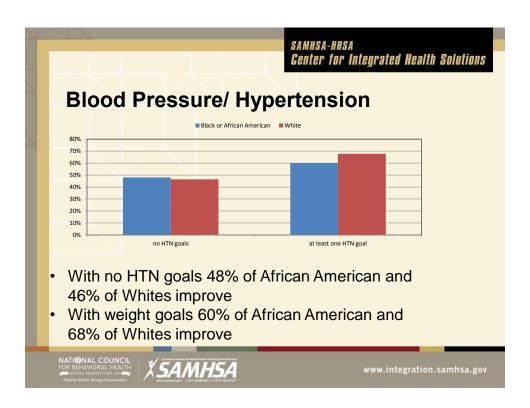


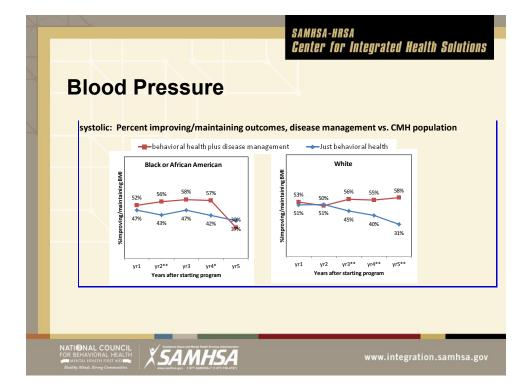
SAMHSA-HRSA Center for Integrated Health Solutions **Overview data** PERCENT OF CMH CONSUMERS WITH GIVEN DISEASE, BY DM STATUS pool = CMH consumers with PHR, source=PHRs 100% 70% 80% Black or African 55% 52% 60% America 33% 40% White 20% 0% JUST DM NO DM SERVS **JUST DM** NO DM SERVS NO DM SERVS NO DM SERVS NO DM SERVS JUST DM SAMHSA+DM SAMHSA+DM JUSTDM SAMHSA+DM SAMHSA+DM **JUST DM** SAMHSA+DM DIABETES HEART DIS HTN HIGH CHOL COPD Disease and DM status NATIONAL COUNCIL × SAMHSA

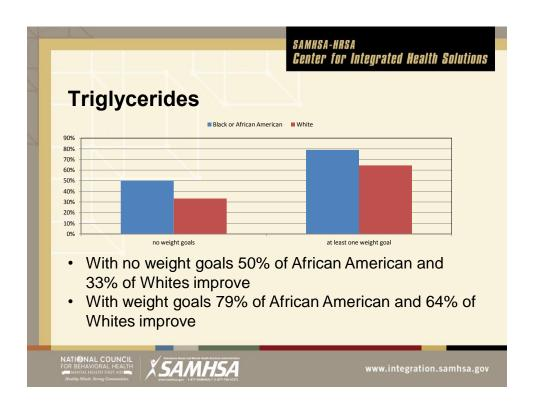


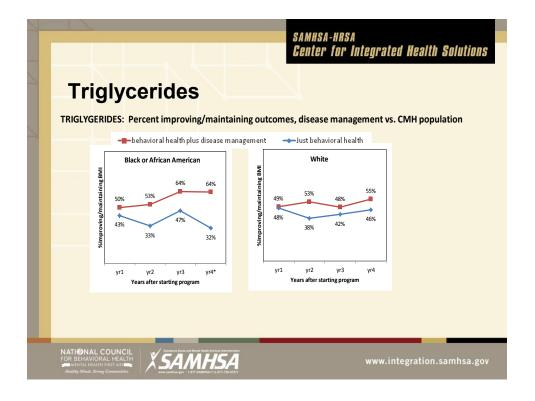




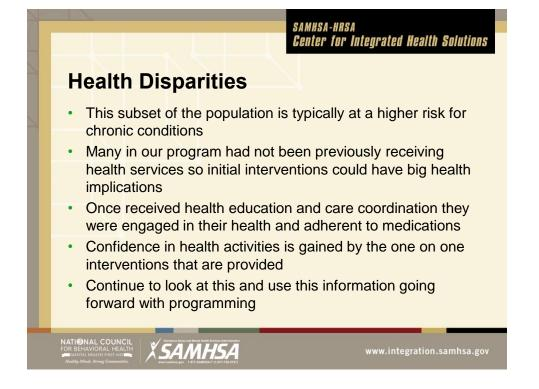








<text><list-item><list-item><list-item><list-item><list-item><list-item><list-item><list-item>



SAMHSA-HRSA Center for Integrated Health Solutions

www.integration.samhsa.gov

Lessons Learned

- Throughout program looked at data as a whole and then decided to look at data from the population health perspective and this is what we discovered
- Having health conversations that leads to goal setting can make health more of a priority and show improved outcomes
- · Consistency in staff
- Continuous quality improvement in regards to data collection and interventions





Presenters:



John Putz, M.A., John currently works with Dr. Kathryn Mathes to lead program evaluation activities of Centerstone's SAMHSA integrated healthcare grant in Bloomington, Indiana, CRI's evaluation of the National Council's CDC-funded National Behavioral Health Network, and several clinical research projects.

SAMHSA-HRSA

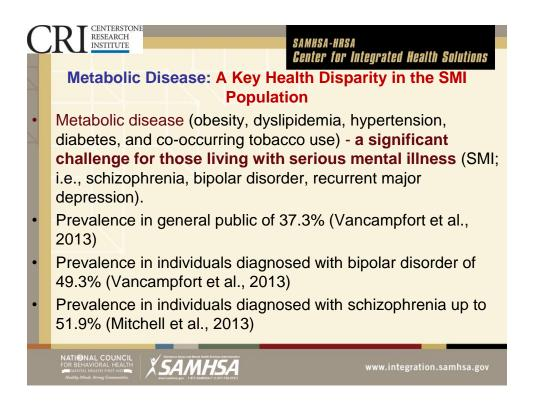
Center for Integrated Health Solutions

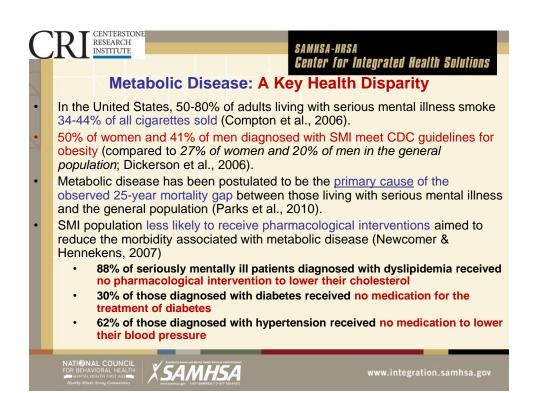


Matt Andry, M.D. is an Assistant Clinical Professor at Indiana University School of Medicine and president of Andry Medical Services. He is a leader in the fields of personalized and preventative family medical care, bio-identical hormone replacement therapy, and hormonal/behavioral weight management. He serves as the Medical Director for Centerstone's SAMHSA integrated healthcare grant in Bloomington, Indiana.

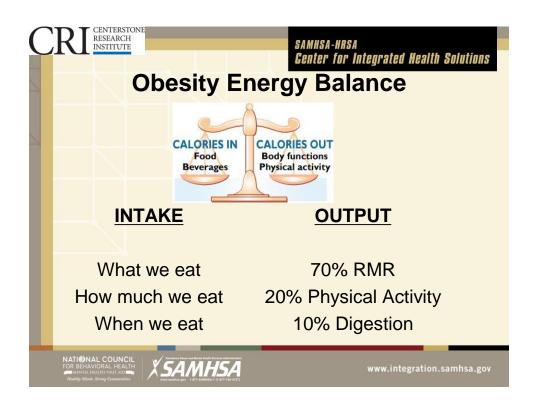


www.integration.samhsa.gov

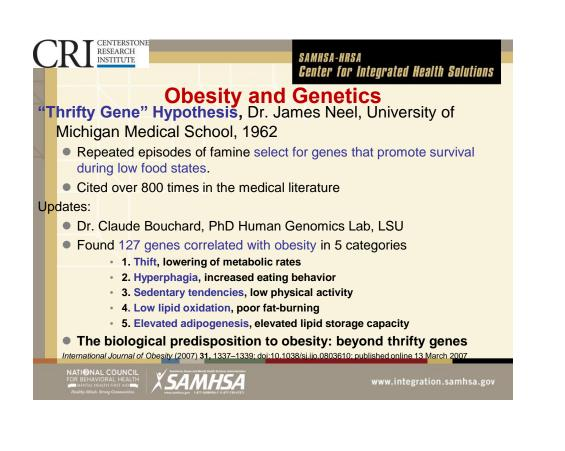


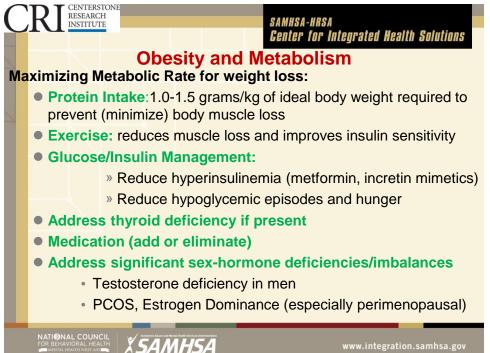


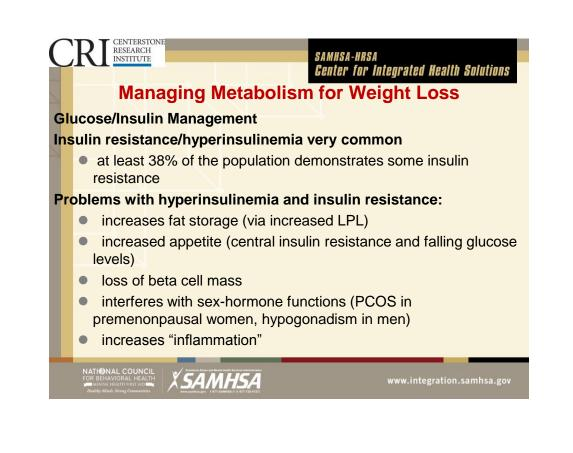






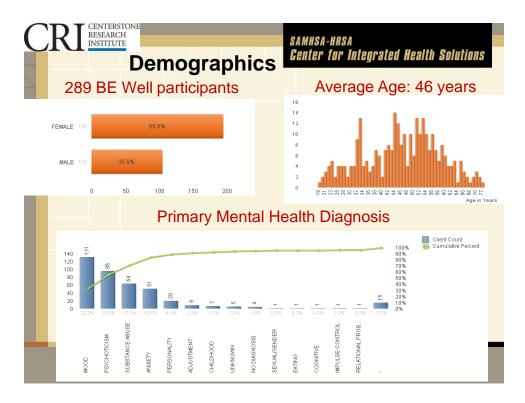


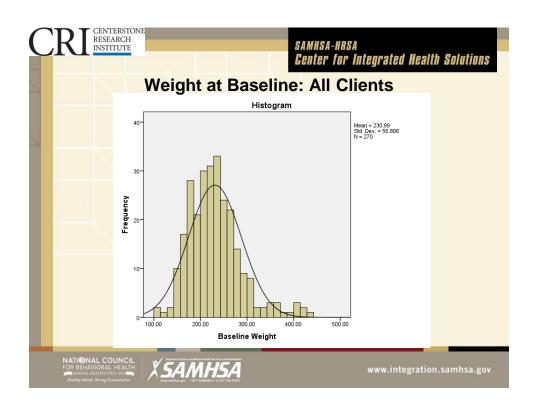












CRI CENTERSTONE RESEARCH Weight: 6 M Table 1 Weight Change at 6M For	lonths Post-Enrollm	ated Health Solutions ent	
	<u>Mean Weight</u>	<u>SD</u>	
Baseline	236.25 lbs	57.36 lbs	
6M follow-up	231.83 lbs	57.44 lbs	
Change	-4.41 lbs***	13.84 lbs	
NATIONAL COUNCIL FOR BEHAVIORAL HEALTH Windly Mindle Bring Communities Reading Mindle Bring Communities			

CRIPESEARCH INSTITUTE SAMHSA-HRSA Center for Integrated Health Solutions Weight: 12 Months Post-Enrollment Table 2 Weight Change at 12M Follow-up (N = 106)			
	Mean Weight	<u>SD</u>	
Baseline	232.97 lbs	52.81 lbs	
12M follow-up	226.22 lbs	50.77 lbs	
Change	-6.75 lbs**	21.05 lbs	
NATIONAL COUNCIL FOR BEHAVIORAL HEALTH WINDOW LIATH HEALTH WINDOW			

able 3	RESEARCH INSTITUTE SAMHSA-HRSA Genter for Integrated Health Solutions Weight: 18 Months Post-Enrollment			
	<u>Mean Weight</u>	<u>SD</u>		
Baseline	235.13 lbs	55.80 lbs		
18M follow-up	225.57 lbs	58.36 lbs		
Change	-9.56lbs**	23.14 lbs		
NATIONAL COUNCIL FOR BEHAVIORAL HEALTH THINDIN INCLINITIEST AND THINDIN Strand Communities				

CRI CENTERSTONE RESEARCH INSTITUTE Weight: 24 Months Post-Enrollment		
Ta ble 4 Weight Change at 24M Follow-up (N = 46)		
	Mean Weight	<u>SD</u>
Baseline	234.62 lbs	63.31 lbs
18M follow-up	219.90 lbs	65.89 lbs
Change	-14.72 lbs***	24.35 lbs
NATIONAL COUNCIL FOR BEHAVIORAL HEALTH Fundamental Ministry of the Council of the		

